

IMPROVING OUR SKILLS: LISTENING

Cambridge English Language Assessment Exam Preparation Centre

FRESHMEN

In this worksheet you will find **TWO** tasks from the listening section of the **PET exam.**

LISTENING 1

PART 1

Questions 1 – 7

- · There are seven questions in this part.
- · For each question there are three pictures and a short recording.
- Choose the correct picture and put a tick (🗸) in the box below it.






Example: What's the time?












1 Where will the girls meet?



Α



В



C

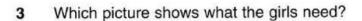
2 Which chair does the man want?








В














4 Which picture shows what happened?

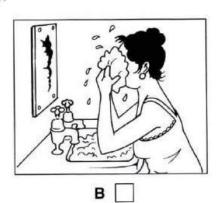








5 What is Sarah's mother doing?



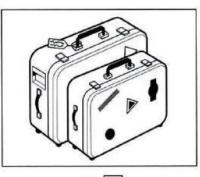




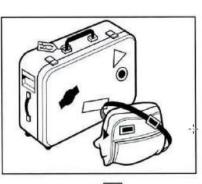
6 What luggage is the man taking on holiday?




A



В



С



JUSTFYING YOUR ANSWERS.

Now, you must justify **why** you chose **those answers** for each question.

N°	Answer	Support your answer.
1		
2		
3		
4		
5		
6		
7		

LISTENING 2

PART 1

Questions 1 - 7


- There are seven questions in this part.
- · For each question there are three pictures and a short recording.
- Choose the correct picture and put a tick () in the box below it.






When and where are they meeting? 1

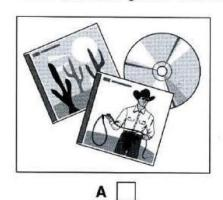








В


What will Chris get for his birthday? 2







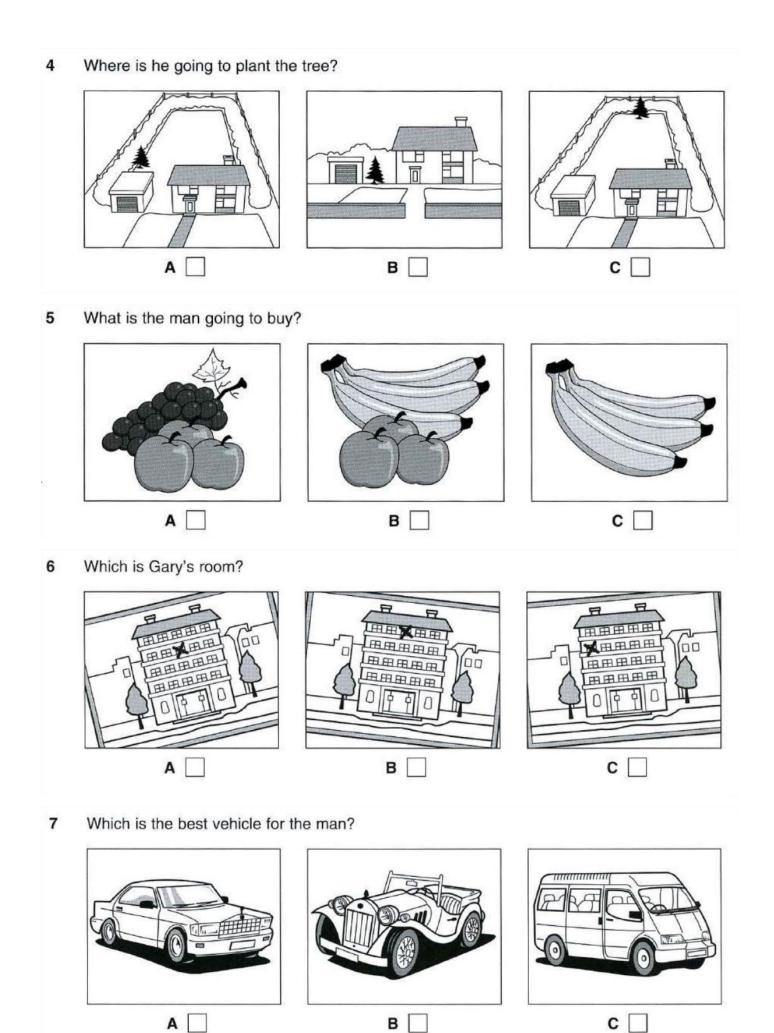


What does Mr Jones look like? 3









JUSTFYING YOUR ANSWERS.

Now, you must justify why you chose those answers for each question.

N°	Answer	Support your answer.
1		
2		
3		
4		
5		
6		
7		

After listening to the audio, answer the following questions:

1. What was the most difficult part of this exercise?

2. Did you discover a new technique to develop this type of listening exercises?

LISTENING 3

Before listening to the audio you must:

- Read each question trying to understand what it is being asked.
- Highlight key words.

PART 3

You will hear a **radio Programme** in which **young people from different parts** of the country are interviewed. **For each question**, **fill in** the missing **information** in the numbered space.

Information sheet

Name: Mike Davis								
Age: 13 years								
Favourite subject: (14)								
Favourite sport: (15)								
Usual transport: (16)								
On Saturday: (17)								
On (18): Young Farmers' Group								
Future job: (19)								
LISTENING 3								
PLAY NOW PLAY NOW								

PART 3

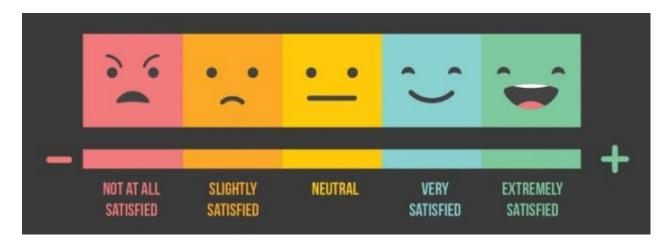
You will hear someone talking on the radio about a Language Study Fair. For each questions, fill in the missing information in the numbered space.

The	Language Study Fair		
Dates:	17th to 19th (14)		
Place:	National Education Centre		
Fair includes:	 stands with textbooks 		
	• (15) by educational speakers		
	• demonstrations of latest (16)		
Opening hours:	9.30 a.m.–5.00 p.m. Thursday and Friday		
	9.30 a.m.–4.00 p.m (17)		
Tickets:	£5		
	or £3 for (18)		
Tickets can be b	ooked by ringing the hotline on (19)		

After listening to both audios, answer the following questions:

- 1. What was the most difficult part of this exercise?
- 2. Did you discover a new technique to develop this type of listening exercises?

Look at this scale, how satisfied do you feel with your performance in this worksheet?



Where would you place yourself? Why? How can you improve your performance?

(Write your answer between 75 – 90 words)